LEADED CERAMIC RESONATOR

HWZT-MD

• Low resonant impedance

• Small size, Light weight.

• Low cost timing solution

FEATURES:

HWZ1 **RoHS/RoHS II Compliant** Size Varies

Pb in ceramic, exemption (7c-I)



- Clock oscillation for microcontrollers
 - Telephones

> **APPLICATIONS**:

• Household electric appliances

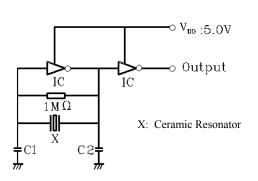
STANDARD SPECIFICATIONS:

STANDARD SI DOIFICATIONS.						
Parameters		Minimum	Typical	Maximum	Units	Notes
Frequency Range		2.00		6.00	MHz	
		12.51		60.00		
Resonant Impedance (Ro)				80	Ω	2.00 MHz ~ 2.99 MHz
				30		3.00 MHz ~ 6.00 MHz
				30		12.51 MHz ~ 60.00 MHz
Standard Load Capacitance for test circuit (C1=C2)		24	30	36	pF	2.00 MHz ~ 6.00 MHz
		24	30	36		12.51 MHz ~ 20.00 MHz
		12	15	18		20.01 MHz ~ 25.99 MHz
		4	5	6		26.00 MHz ~ 60.00 MHz
Frequency Tolerance		-0.5		+0.5	%	
Frequency Stability		-0.3		+0.3	%	-25°C to +85°C
Withstanding Voltage				50	Vdc	DC, 1 min
Rating Voltage	D.C. Voltage			6	Vdc	
	A.C. Voltage			15	Vp-p.	
Insulation Resistance		100			MΩ	10Vdc, 1min
Operation Temperature		-25		+85	°C	
Storage Temperature		-55		+85	°C	
Aging Rate (Fosc)		-0.3		0.3	%	From initial value

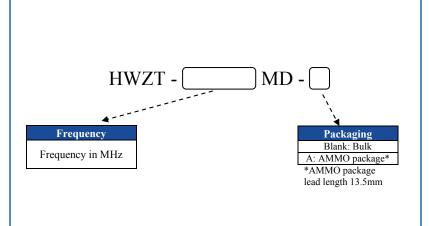
 \triangleright

TEST CONDITION AND TEST CIRCUIT:

OPTIONS & PART IDENTIFICATION:



Parts shall be measured under a condition (Temp.: 20±15°C, Humidity: 65±20% R.H.) unless the standard condition (Temp: 25±2°C, Humidity: 65±5% R.H.) is regulated to measure



ABRACON IS ISO9001:2008 CERTIFIED



Visit www.abracon.com for Terms & Conditions of Sale **Revised: 05.07.13** 30332 Esperanza, Rancho Santa Margarita, California 92688 tel 949-546-8000 | fax 949-546-8001 | www.abracon.com

LEADED CERAMIC RESONATOR

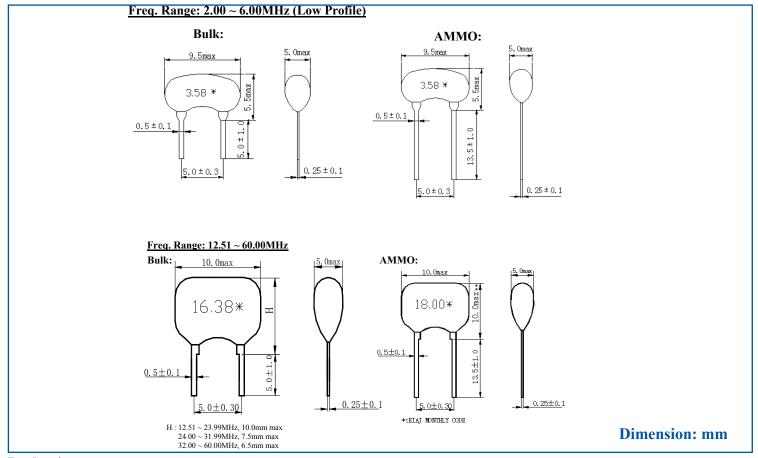
HWZT-MD

RoHS/RoHS II Compliant

Pb in ceramic, exemption (7c-I)



> **OUTLINE DRAWING:**



Packaging:

Bulk: 500pcs/plastic bag AMMO: 2000pcs/box

Note: upon opening the original packaging, it is recommended that the product be used within 1 year. If the product will not be used within 1 year, it is recommended that the product be re-sealed in airtight packaging according to MSL 1 requirements to maintain solderability.

CAUTION

- (1) Do not apply excess mechanical stress to the component body or terminations. Do not attempt to re-form or bend the components as this will cause damage to the component.
- (2) This component is not hermetically sealed. Do not clean or wash the component.
- (3) Reflow Soldering: Do not use strong acidity flux, such as flux with chlorine content of greater than 0.2wt% during Reflow Soldering.(4) Do not expose the component to open flame.
- (5) This specification applies to the functionality of the component as a single unit.
- (6) Storage Conditions: If the product is to be stored for a period greater than 1 year after the Delivery Date, it is recommended that customers confirm the solderability and characteristics for the product prior to use.
- (7) This product is not recommended for use in the following applications: Automotive, Medical, Military, Safety, or any other high-reliability life dependant applications. ContactAbracon Corporation prior to using this product when in doubt.

ATTENTION: Abracon Corporation's products are COTS – Commercial-Off-The-Shelf products; suitable for Commercial, Industrial and, where designated, Automotive Applications. Abracon's products are not specifically designed for Military, Aviation, Aerospace, Life-dependant Medical applications or any application requiring high reliability where component failure could result in loss of life and/or property. For applications requiring high reliability and/or presenting an extreme operating environment, written consent and authorization from Abracon Corporation is required. Please contact Abracon Corporation for more information.



